



### **Quick Install Guide**

CellGate Support: 972-231-1999 option 2

### **Unify Details & Supported Devices**



#### **Items Included in Kit**


- **Unify Unit**
- 12v / 5 Amp power supply (built in) 🔔
- AC transformer (built in)

- **Quick Install Guide**
- **Activation & Test Process**
- **Customer Information Packet**


\*\*Recommended wiring: 18/6 shielded for main device, and 18/4 shielded for optional wiegand devices\*\* 🛕



#### **Unify Unit**




#### **Power Supply Wiring**



**1.855.MY.GATES** 

Important Item

#### **Expansion Board**




#### Flashing LED:


Connection successful: Flashing slowly; 1 second on, 1 second off.

No communication to the other components in the box: Flashing quickly.

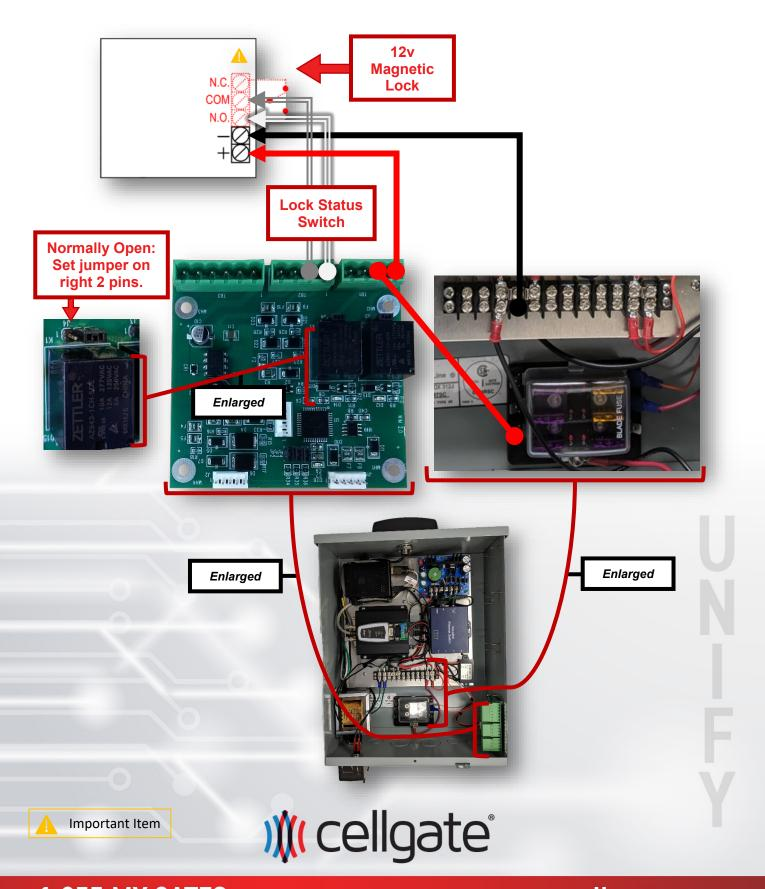
#### **Expansion Board Default Configuration**



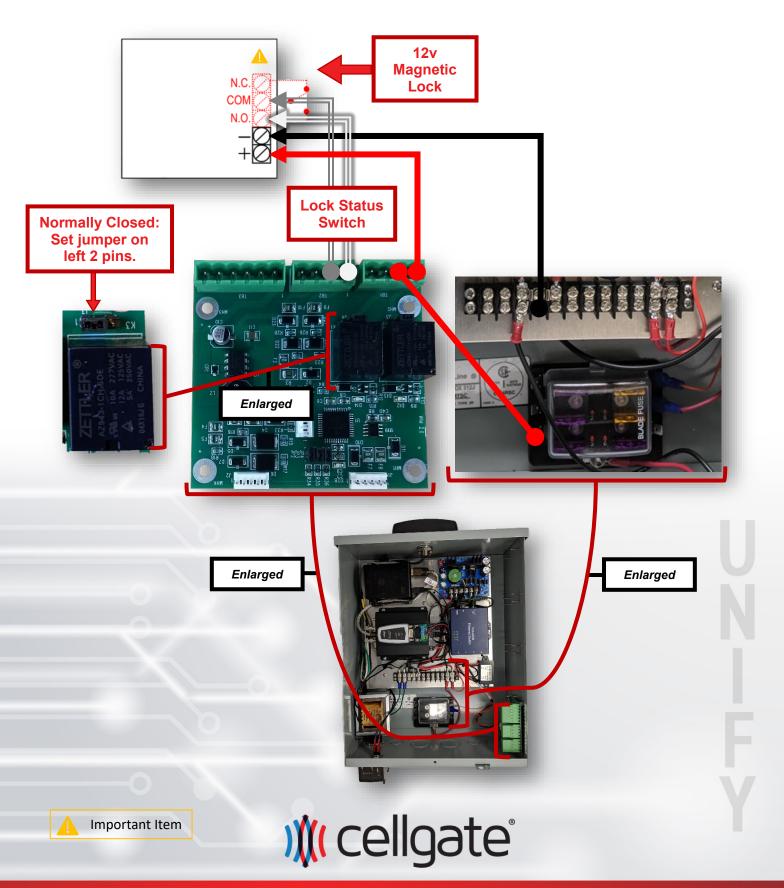
### **Gate Wiring Diagram**



### Magnetic Lock Wiring - Normally Open



### Magnetic Lock Wiring - Normally Closed



### **External Camera(s) Wiring**

WARNING: DO NOT MAKE ELECTRICAL CONNECTIONS TO CAMERA WITH THE SYSTEM ENERGIZED. THIS WILL DAMAGE THE CAMERA AND IS NOT COVERED UNDER THE CAMERA WARRANTY.

